

Birla Sun Life Frontline Equity Gth



Summary Factsheet

2 January 2013

Quick Stats					
Citi Code	GAM7	FE Crown Fund Rating		Valuation/NAV Date	01/01/2013
ISIN Code		VR Rating	****	NAV	INR100.24 (INR+0.92)
SEDOL Code		Av. Maturity (yrs)		Repurchase price	
Sector	Equity - LargeCap & MidCap	YTD Return	0.93%	Sale price	
Benchmark	BSE 200	Portfolio duration		Pricing Frequency	Daily
Domicile	India	Option	Growth	Inception Date	30/08/2002
Legal Structure	Mutual Fund	Factsheet Frequency	12 per year	Scheme type	Open
Scheme Assets	INR30,018.9M as at 30/11/2012	Schemes Currency	INR (Indian Rupees)	Manager Name	Mr. Mahesh Patil

Investment Objective

The scheme aims to generate long-term capital growth, income generation and distribution of dividend. It would target the same sectoral weights as BSE 200, subject to flexibility of selecting stocks within a particular sector.

Purchase & Other Information				
Min. Investment	INR5000			
Min. Top-up	INR1000			
Exit load	365 days, 1.00%			
Stated AMC	1.25%			
Total Expenses Rati	io 1.86% as at 30/09/20	12		
Compliant				
Dividend Date				
For Sale In	India			



	A0301	Absolute i enormance to Latest i fice (iiiit)		
Period	Scheme	Sector	Rank in Sectors	
7 days	1.89%	1.64%	26 / 66	
15 days	1.95%	1.56%	17 / 66	
1 mth	2.89%	2.23%	16 / 66	
3 mths	8.20%	5.50%	7 / 66	

Absolute Performance to Latest Price (INP)

Compound Annualised Performance to Latest Price (INR)					
Period	Scheme	Sector	Rank in Sectors		
1 yr	37.33%	29.23%	8 / 65		
3 yrs	7.91%	5.20%	17 / 60		
5 yrs	4.07%	-0.37%	11 / 51		

Top 5 Holdings as at 30/11/2012						
Rank	Change	Name	%			
1	•	ICICI BANK LTD.	5.42			
2	•	ITC LTD.	4.62			
3	•	RELIANCE INDUSTRIES LTD.	3.73			
4	▲	LARSEN & TOUBRO LTD.	3.59			
5	•	HOUSING DEVELOPMENT FINANCE CORPN. LTD.	3.17			

Change	Name	%
•	BANKS	20.00
►	SOFTWARE	11.27
•	CONSUMER NON-DURABLES	8.93
►	FINANCE	7.47
►	PHARMACEUTICALS	7.20
	Change Ch	BANKS SOFTWARE CONSUMER NON-DURABLES FINANCE

Top 5 Sector as at 30/11/2012

Top 5 Region as at 30/11/2012

Rank	Change	Name	%
1	•	INDIA	100.00

Top 5 Asset Classes as at 30/11/2012				
Rank	Change	Name	%	
1	•	EQUITIES	97.48	
2	•	CASH & CASH EQUIVALENTS	2.52	

This information has been obtained from Value Research and other sources that Fedby considers reliable and reasonable care and caution have been taken in the compilation of this information. However, Fedby and Value Research do not warrant the quality, completeness, accuracy or suitability of this information for any purpose and shall not be liable for any defects or deficiencies therein. This information is not meant as investment advice and you are advised to make your own independent investment decisions.



DSP BlackRock Equity Regular Div



Summary Factsheet

2 January 2013

Quick Stats					
Citi Code	G4U6	FE Crown Fund Rating	मामामा का का	Valuation/NAV Date	01/01/2013
ISIN Code		VR Rating	****	NAV	INR51.246 (INR+0.604)
SEDOL Code		Av. Maturity (yrs)		Repurchase price	
Sector	Equity - MultiCap	YTD Return	1.19%	Sale price	
Benchmark	S&P CNX 500	Portfolio duration		Pricing Frequency	Daily
Domicile	India	Option	Income/dividend	Inception Date	29/04/1997
Legal Structure	Mutual Fund	Factsheet Frequency	12 per year	Scheme type	Open
Scheme Assets	INR26,692.8M as at 30/11/2012	Schemes Currency	INR (Indian Rupees)	Manager Name	Mr. Apoorva Shah

Investment Objective

The scheme seeks to generate long-term capital appreciation, from a portfolio which is substantially constituted of equity and equity related securities and may also invest a certain portion of its corpus in debt and money market securities, in order to meet liquidity requirements from time to time.

• •				
Purchase & Other Information				
Min. Investment	INR5000			
Min. Top-up	INR1000			
Exit load	364 days, 1.00%			
Stated AMC	1.14%			
Total Expenses Ratio	1.96% as at 30/11/2012			
Compliant				
Dividend Date				
For Sale In	India			



Abso	olute Performance to Latest Price (INR)		
Scheme	Sector	Rank in Sectors	
2.90%	1.86%	1 / 33	
2.58%	1.97%	8 / 33	
3.29%	2.89%	11 / 33	
7.80%	6.62%	14 / 32	
	Scheme 2.90% 2.58% 3.29%	Scheme Sector 2.90% 1.86% 2.58% 1.97% 3.29% 2.89%	

Compound Annualised Performance to Latest Price (INR)					
Period	Scheme	Sector	Rank in Sectors		
1 yr	34.85%	32.46%	15 / 32		
3 yrs	7.07%	5.78%	11 / 28		
5 yrs	3.04%	-0.17%	7 / 24		

Top 5 Holdings as at 30/11/2012				
Rank	Change	Name	%	
1	►	INFOSYS LTD.	5.79	
2	•	HDFC BANK LTD.	4.94	
3	▲	ICICI BANK LTD.	4.21	
4		UNITED SPIRITS LTD.	4.03	
5	▼	BHARAT PETROLEUM CORPN. LTD.	3.75	
Top 5 Region as at 30/11/2012				

lop	Top 5 Region as at 30/11/2012				
Ra	nk	Change	Name	%	
1	1	►	INDIA	100.00	

Rank	Change	Name	%
1	•	BANKS	22.20
2	•	SOFTWARE	10.41
3		AUTO	7.63
4		CONSUMER NON-DURABLES	7.44
5		FINANCE	6.48
Top 5 Asset Classes as at 30/11/2012			

Rank	Change	Name	%
1	•	EQUITIES	99.12
2	•	CASH & CASH EQUIVALENTS	.88

This information has been obtained from Value Research and other sources that Fedby considers reliable and reasonable care and caution have been taken in the compilation of this information. However, Fedby and Value Research do not warrant the quality, completeness, accuracy or suitability of this information for any purpose and shall not be liable for any defects or deficiencies therein. This information is not meant as investment advice and you are advised to make your own independent investment decisions.

Top 5 Sector as at 30/11/2012



DSP BlackRock Top 100 Equity Regular Gth



Summary Factsheet

2 January 2013

Quick Stats					
Citi Code	GHD1	FE Crown Fund Rating	या या या या या या	Valuation/NAV Date	01/01/2013
ISIN Code		VR Rating	****	NAV	INR112.456 (INR+1.316)
SEDOL Code		Av. Maturity (yrs)		Repurchase price	
Sector	Equity - LargeCap	YTD Return	1.18%	Sale price	
Benchmark	BSE 100	Portfolio duration		Pricing Frequency	Daily
Domicile	India	Option	Growth	Inception Date	10/03/2003
Legal Structure	Mutual Fund	Factsheet Frequency	12 per year	Scheme type	Open
Scheme Assets	INR36,551.9M as at 30/11/2012	Schemes Currency	INR (Indian Rupees)	Manager Name	Mr. Apoorva Shah

Investment Objective

The scheme seeks to generate capital appreciation from a portfolio that largely consists of equity and equity related securities of the 100 largest corporates, by market capitalisation, listed on either BSE or NSE.

January Contraction	init, poorta onan
ormation	
INR5000	
INR1000	
364 days, 1.00%	
1.14%	
1 .94% as at 30/11/201	2
India	
	INR5000 INR1000 364 days, 1.00% 1.14% 1.94% as at 30/11/201



	Absolute Performance to Latest Price (INR)			
Period	Scheme	Sector	Rank in Sectors	
7 days	1.91%	1.42%	9 / 74	
15 days	1.95%	1.37%	10 / 74	
1 mth	2.87%	1.25%	4 / 74	
3 mths	7.04%	4.09%	4 / 74	

	Compound Annualised Performance to Latest Price (INR)				
Period	Scheme	Sector	Rank in Sectors		
1 yr	31.83%	26.33%	6 / 71		
3 yrs	7.26%	4.36%	9 / 57		
5 yrs	3.46%	-0.27%	2 / 46		

Top 5 Holdings as at 30/11/2012				
Rank	Change	Name	%	
1	•	HDFC BANK LTD.	7.52	
2		INFOSYS LTD.	6.49	
3		ICICI BANK LTD.	5.87	
4		STATE BANK OF INDIA	5.78	
5		UNITED SPIRITS LTD.	5.60	
Top 5 R	egion as at 30	0/11/2012		

Rank	Change	Name	%	
1	•	INDIA	100.00	

Top 5 Sector as at 30/11/2012				
Rank	Change	Name	%	
1	►	BANKS	30.80	
2	▲	CONSUMER NON-DURABLES	11.54	
3	▲	AUTO	10.79	
4	V	SOFTWARE	10.33	
5	V	PETROLEUM PRODUCTS	7.05	

Top 5 Asset	Classes as at	30/11/2012
-------------	---------------	------------

Rank	Change	Name	%
1	•	EQUITIES	99.19
2	•	CASH & CASH EQUIVALENTS	.81

This information has been obtained from Value Research and other sources that Fedby considers reliable and reasonable care and caution have been taken in the compilation of this information. However, Fedby and Value Research do not warrant the quality, completeness, accuracy or suitability of this information for any purpose and shall not be liable for any defects or deficiencies therein. This information is not meant as investment advice and you are advised to make your own independent investment decisions.



Franklin Templeton Franklin India Bluechip Gth



Summary Factsheet

2 January 2013

Quick Stats					
Citi Code	GAJ1	FE Crown Fund Rating	मा मा मा मा मा	Valuation/NAV Date	01/01/2013
ISIN Code		VR Rating	****	NAV	INR238.3444 (INR+1.678)
SEDOL Code		Av. Maturity (yrs)		Repurchase price	
Sector	Equity - LargeCap	YTD Return	0.71%	Sale price	
Benchmark	BSE Sensex Index	Portfolio duration		Pricing Frequency	Daily
Domicile	India	Option	Growth	Inception Date	01/12/1993
Legal Structure	Mutual Fund	Factsheet Frequency	12 per year	Scheme type	Open
Scheme Assets	INR51,926.8M as at 30/11/2012	Schemes Currency	INR (Indian Rupees)	Manager Name	Mr. Anand Radhakrishnan

Investment Objective

The scheme seeks aggressive growth and aims to provide medium to long term capital appreciation through investment in shares of quality companies and by focusing on well established large sized companies.

Purchase & Other Information				
Min. Investment	INR5000			
Min. Top-up	INR1000			
Exit load	365 days, 1.00%			
Stated AMC	1.25%			
Total Expenses Rat	io 2.15% as at 30/11/20)12		
Compliant				
Dividend Date				
For Sale In	India			



Absolute l'enormance to Latest l'Ince (i				
Period	Scheme	Sector	Rank in Sectors	
7 days	2.12%	1.42%	6 / 74	
15 days	2.36%	1.37%	5 / 74	
1 mth	2.12%	1.25%	9 / 74	
3 mths	6.15%	4.09%	7 / 74	

Absolute Performance to Latest Price (INP)

Compound Annualised Performance to Latest Price (INR					
Period	Scheme	Sector	Rank in Sectors		
1 yr	27.69%	26.33%	42 / 71		
3 yrs	8.68%	4.36%	2 / 57		
5 yrs	4.22%	-0.27%	1 / 46		

Top 5 Holdings as at 30/11/2012			
Rank	Change	Name	%
1	▲	BHARTI AIRTEL LTD.	7.41
2	V	ICICI BANK LTD.	6.98
3	•	INFOSYS LTD.	6.10
4	•	HDFC BANK LTD.	5.42
5	•	GRASIM INDUSTRIES LTD.	4.40

Rank Change Name	%
1 INDIA	99.51
2 🕨 USA	.49

Top 5 Sector as at 30/11/2012				
Rank	Change	Name	%	
1	•	BANKS	25.49	
2	*	SOFTWARE	9.12	
3	V	PHARMACEUTICALS	8.30	
4	*	TELECOM - SERVICES	7.75	
5	V	CASH & CASH EQUIVALENTS	6.66	
Top 5 As	sset Classes a	as at 30/11/2012		

•			
Rank	Change	Name	%
1	•	EQUITIES	93.32
2	•	CASH & CASH EQUIVALENTS	6.66
3	•	FIXED INTEREST	.02

This information has been obtained from Value Research and other sources that Fedby considers reliable and reasonable care and caution have been taken in the compilation of this information. However, Fedby and Value Research do not warrant the quality, completeness, accuracy or suitability of this information for any purpose and shall not be liable for any defects or deficiencies therein. This information is not meant as investment advice and you are advised to make your own independent investment decisions.



HDFC Equity Gth



Summary Factsheet

2 January 2013

Quick Stats					
Citi Code	G4U9	FE Crown Fund Rating	<u>मामम</u> ्	Valuation/NAV Date	31/12/2012
ISIN Code		VR Rating	****	NAV	INR293.424 (INR+0.531)
SEDOL Code		Av. Maturity (yrs)		Repurchase price	
Sector	Equity - LargeCap & MidCap	YTD Return	0.00%	Sale price	
Benchmark	S&P CNX 500	Portfolio duration		Pricing Frequency	Daily
Domicile	India	Option	Growth	Inception Date	01/01/1995
Legal Structure	Mutual Fund	Factsheet Frequency	12 per year	Scheme type	Open
Scheme Assets	INR104,661.4M as at 30/11/2012	Schemes Currency	INR (Indian Rupees)	Manager Name	Mr. Prashant Jain

Investment Objective

The scheme seeks to provide long-term capital appreciation by predominantly investing in high growth companies.

1 ,				
Purchase & Other Information				
Min. Investment	INR5000			
Min. Top-up	INR1000			
Exit load	365 days, 1.00%			
Stated AMC	1.25%			
Total Expenses Ratio	1.78% as at 30/09/2012			
Compliant				
Dividend Date				
For Sale In	India			



	Absolute Performance to Latest Price (IN				
Period	Scheme	Sector	Rank in Sectors		
7 days	1.34%	1.64%	46 / 66		
15 days	1.27%	1.56%	45 / 66		
1 mth	3.18%	2.23%	13 / 66		
3 mths	5.37%	5.50%	38 / 66		

	Compound Annualised Performance to Latest Price (INR)				
Period	Scheme	Sector	Rank in Sectors		
1 yr	34.14%	29.23%	16 / 65		
3 yrs	8.30%	5.20%	13 / 60		
5 yrs	5.49%	-0.37%	5 / 51		

Top 5 Ho	oldings as at 3	30/11/2012	
Rank	Change	Name	%
1	•	STATE BANK OF INDIA	8.64
2	•	ICICI BANK LTD.	7.60
3	•	ITC LTD.	5.80
4	•	INFOSYS LTD.	5.39
5	•	TATA MOTORS DVR	4.03
Top 5 R	egion as at 30)/11/2012	
Pank	Chango	Namo	0/_

Rank	Change	Name	%
1	►	INDIA	100.00

Top 5 Sector as at 30/11/2012			
Rank	Change	Name	%
1	•	BANKS	22.61
2	•	SOFTWARE	10.35
3	•	CONSUMER NON-DURABLES	9.63
4	•	PHARMACEUTICALS	5.35
5		FINANCE	5.06
	_		0.00

Top 5 Asset Classes as at 30/11/2012

Rank	Change	Name	%
1	►	EQUITIES	99.67
2	►	CASH & CASH EQUIVALENTS	.33

ne compilation of this information. This information has However, Fedby and any defects or deficiencies therein.

This information is not meant as investment advice and you are advised to make your own independent investment decision based on this information. Fedby and Value Research take no responsibility and assume no liability for any loss or damage arising out of any investment decision based on this information.

as been obtained from Value Research and other sources that Fedby considers reliable and reasonable care and caution have been taken in the
I Value Research do not warrant the quality, completeness, accuracy or suitability of this information for any purpose and shall not be liable for a



HDFC Mid Cap Opportunities Gth



Summary Factsheet

2 January 2013

Quick Stats					
Citi Code	GFG7	FE Crown Fund Rating		Valuation/NAV Date	31/12/2012
ISIN Code		VR Rating	****	NAV	INR18.637 (INR+0.085)
SEDOL Code		Av. Maturity (yrs)		Repurchase price	
Sector	Equity - MidCap & SmallCap	YTD Return	0.00%	Sale price	
Benchmark	CNX Mid Cap	Portfolio duration		Pricing Frequency	Daily
Domicile	India	Option	Growth	Inception Date	25/06/2007
Legal Structure	Mutual Fund	Factsheet Frequency	12 per year	Scheme type	Open
Scheme Assets	INR26,209M as at 30/11/2012	Schemes Currency	INR (Indian Rupees)	Manager Name	Mr. Chirag Setalvad

Investment Objective

The aim of the fund is to generate long-term capital appreciation from a portfolio that is substantially constituted of equity and equity related securities of mid- and small-cap companies.

Purchase & Other Info	ormation	
Min. Investment	INR5000	
Min. Top-up	INR1000	
Exit load	365 days, 1.00%	
Stated AMC	1.25%	
Total Expenses Rati	o 1.89% as at 30/09/201	12
Compliant		
Dividend Date		
For Sale In	India	



	Absolute Performance to Latest Price (INR)		
Period	Scheme	Sector	Rank in Sectors
7 days	1.31%	2.18%	46 / 52
15 days	0.99%	1.95%	44 / 52
1 mth	2.93%	3.30%	31 / 52
3 mths	4.27%	7.73%	48 / 52

Compound Annualised Performance to Latest Price (INR)				
Period	Scheme	Sector	Rank in Sectors	
1 yr	39.62%	39.92%	33 / 52	
3 yrs	14.65%	7.45%	6 / 46	
5 yrs	7.17%	-1.85%	4 / 39	

Top 5 H	Top 5 Holdings as at 30/11/2012			
Rank	Change	Name	%	
1	►	IPCA LABORATORIES LTD.	4.31	
2		SUPREME INDUSTRIES LTD.	3.31	
3	V	CARBORUNDUM UNIVERSAL LTD.	2.75	
4	V	DIVI'S LABORATORIES LTD.	2.68	
5		ECLERX SERVICES LTD	2.52	
Top 5 R	Top 5 Region as at 30/11/2012			
Daula	Ohenne	Manua	0/	

Rank	Change	Name	%
1	•	INDIA	100.00

Top 5 Sector as at 30/11/2012			
Rank	Change	Name	%
1	•	BANKS	16.40
2	•	PHARMACEUTICALS	14.74
3	•	INDUSTRIAL PRODUCTS	14.08
4		SOFTWARE	8.30
5	T	AUTO ANCILLARIES	7.22

Top 5 Asset Classes as at 30/11/2012

Rank	Change	Name	%
1	►	EQUITIES	93.30
2	►	CASH & CASH EQUIVALENTS	6.70

This information has been obtained from Value Research and other sources that Fedby considers reliable and reasonable care and caution have been taken in the compilation of this information. However, Fedby and Value Research do not warrant the quality, completeness, accuracy or suitability of this information for any purpose and shall not be liable for any defects or deficiencies therein. This information is not meant as investment advice and you are advised to make your own independent investment decisions.



HDFC Top 200 Gth



Summary Factsheet

2 January 2013

Quick Stats					
Citi Code	GHD3	FE Crown Fund Rating	<u>म्म म म म म</u>	Valuation/NAV Date	31/12/2012
ISIN Code		VR Rating	****	NAV	INR226.241 (INR+0.21)
SEDOL Code		Av. Maturity (yrs)		Repurchase price	
Sector	Equity - LargeCap & MidCap	YTD Return	0.00%	Sale price	
Benchmark	BSE 200	Portfolio duration		Pricing Frequency	Daily
Domicile	India	Option	Growth	Inception Date	11/10/1996
Legal Structure	Mutual Fund	Factsheet Frequency	12 per year	Scheme type	Open
Scheme Assets	INR123,098.7M as at 30/11/2012	Schemes Currency	INR (Indian Rupees)	Manager Name	Mr. Prashant Jain

Investment Objective

The scheme seeks capital appreciation and would invest up to 90 per cent in equity and the remaining in debt instruments. Also, the stocks would be drawn from the companies in the BSE 200 Index as well as 200 largest capitalised companies in India.

	•		
Purchase & Other Information			
Min. Investment	INR5000		
Min. Top-up	INR1000		
Exit load	365 days, 1.00%		
Stated AMC	1.25%		
Total Expenses Ratio	1.78% as at 30/09/2012		
Compliant			
Dividend Date			
For Sale In	India		



	Absolute Performance to Latest Price (IN			
Period	Scheme	Sector	Rank in Sectors	
7 days	1.23%	1.64%	50 / 66	
15 days	1.41%	1.56%	42 / 66	
1 mth	2.42%	2.23%	29 / 66	
3 mths	5.10%	5.50%	42 / 66	

Compound Annualised Performance to Latest Price (INR				
Period	Scheme	Sector	Rank in Sectors	
1 yr	32.43%	29.23%	28 / 65	
3 yrs	7.83%	5.20%	19 / 60	
5 yrs	5.85%	-0.37%	3 / 51	

Rank	Change	Name	%	
1	•	STATE BANK OF INDIA	8.06	
2	►	ICICI BANK LTD.	7.42	
3	•	ITC LTD.	6.39	
4	•	INFOSYS LTD.	5.67	
5	•	LARSEN & TOUBRO LTD.	4.19	
Top 5 Region as at 30/11/2012				

Rank	Change	Name	%
1	•	INDIA	100.00

Top 5 Sector as at 30/11/2012			
Change	Name	%	
►	BANKS	27.91	
►	CONSUMER NON-DURABLES	11.10	
►	SOFTWARE	9.64	
►	PHARMACEUTICALS	5.87	
	AUTO	5.14	
		Change Name ► BANKS ► CONSUMER NON-DURABLES ► SOFTWARE ► PHARMACEUTICALS	

Top 5 Asset Classes as at 30/11/2012

Rank	Change	Name	%
1	►	EQUITIES	99.65
2	•	CASH & CASH EQUIVALENTS	.35

This information has been obtained from Value Research and other sources that Fedby considers reliable and reasonable care and caution have been taken in the compilation of this information. However, Fedby and Value Research do not warrant the quality, completeness, accuracy or suitability of this information for any purpose and shall not be liable for any defects or deficiencies therein. This information is not meant as investment advice and you are advised to make your own independent investment decisions.



ICICI Prudential Discovery Ret Gth



Summary Factsheet

2 January 2013

%

% 97.21

2.79

Quick Stats					
Citi Code	G705	FE Crown Fund Rating	मा मा मा मा मा	Valuation/NAV Date	31/12/2012
ISIN Code		VR Rating	****	NAV	INR57.38 (INR+0.07)
SEDOL Code		Av. Maturity (yrs)		Repurchase price	
Sector	Equity - MidCap & SmallCap	YTD Return	0.00%	Sale price	
Benchmark	CNX Midcap	Portfolio duration		Pricing Frequency	Daily
Domicile	India	Option	Growth	Inception Date	16/08/2004
Legal Structure	Mutual Fund	Factsheet Frequency	12 per year	Scheme type	Open
Scheme Assets	INR23,652.8M as at 30/11/2012	Schemes Currency	INR (Indian Rupees)	Manager Name	Mr. Mrinal Singh

Investment Objective

To invest in a well-diversified portfolio of value stocks (those having attractive valuations in relation to earnings or book value or current and/or future dividends).

Purchase & Other Information		
Min. Investment	INR5000	
Min. Top-up	INR500	
Exit load	180 days, 3.00%; 540 days, 2.00%	
Stated AMC	1.25%	
Total Expenses Ratio	1.90% as at 30/09/2012	
Compliant		
Dividend Date		
For Sale In	India	



	Absol	ute Performance	to Latest Price (INR)
Period	Scheme	Sector	Rank in Sectors
7 days	1.47%	2.18%	44 / 52
15 days	1.34%	1.95%	35 / 52
1 mth	3.42%	3.30%	21 / 52
3 mths	6.91%	7.73%	30 / 52

Compound Annualised Performance to Latest Price (INR)				
Period	Scheme	Sector	Rank in Sectors	
1 yr	46.01%	39.92%	20 / 52	
3 yrs	12.45%	7.45%	11 / 46	
5 yrs	8.05%	-1.85%	1 / 39	

Top 5 Holdings as at 30/11/2012			
Rank	Change	Name	%
1	•	BHARTI AIRTEL LTD.	6.42
2	•	STERLITE INDUSTRIES (INDIA) LTD.	4.59
3	•	AMARA RAJA BATTERIES LTD.	4.29
4	▲	ALLAHABAD BANK	3.68
5	▼	RELIANCE INDUSTRIES LTD.	3.36
T		0/44/0040	

1	٨	BANKS	16.00
2	٨	SOFTWARE	9.01
3	V	PHARMACEUTICALS	7.99
4	•	AUTO ANCILLARIES	6.78
5	►	TELECOM - SERVICES	6.42
Top 5 A	sset Classes a	s at 30/11/2012	

CASH & CASH EQUIVALENTS

Top 5 Region as at 30/11/2012

Rank	Change	Name	%
1	•	INDIA	98.34
2	•	UK	1.66

Rank	Change	Name
1	•	EQUITIES

Top 5 Sector as at 30/11/2012

Change

Þ

Name

Rank

This information has been obtained from Value Research and other sources that Fedby considers reliable and reasonable care and caution have been taken in the compilation of this information. However, Fedby and Value Research do not warrant the quality, completeness, accuracy or suitability of this information for any purpose and shall not be liable for any defects or deficiencies therein. This information is not meant as investment advice and you are advised to make your own independent investment decisions.

2



ICICI Prudential Focused Bluechip Equity Gth



Summary Factsheet

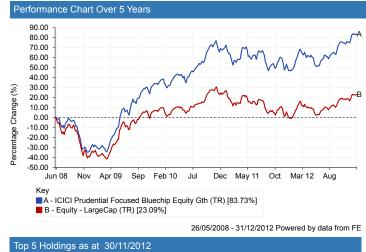
2 January 2013

Quick Stats					
Citi Code	GAI5	FE Crown Fund Rating	र्मा की की की की	Valuation/NAV Date	31/12/2012
ISIN Code		VR Rating	****	NAV	INR18.41 (INR0.00)
SEDOL Code		Av. Maturity (yrs)		Repurchase price	
Sector	Equity - LargeCap	YTD Return	0.00%	Sale price	
Benchmark	S&P CNX NIFTY	Portfolio duration		Pricing Frequency	Daily
Domicile	India	Option	Growth	Inception Date	23/05/2008
Legal Structure	Mutual Fund	Factsheet Frequency	12 per year	Scheme type	Open
Scheme Assets	INR43,533M as at 30/11/2012	Schemes Currency	INR (Indian Rupees)	Manager Name	Mr. Manish Gunwani

Investment Objective

The fund's investment strategy will be to invest in 20 large cap companies from the top 200 stocks listed on the NSE on the basis of market capitalisation. In case, the total assets in this fund crosses Rs.1000 crore then more than top 20 large companies would be added to the portfolio

Purchase & Other Information					
Min. Investment	INR5000				
Min. Top-up	INR1000				
Exit load	365 days, 1.00%				
Stated AMC	1.25%				
Total Expenses Rat	io 1.82% as at 30/09/20)12			
Compliant					
Dividend Date					
For Sale In	India				



	Absolute Performance to Latest Price (INR)		
Period	Scheme	Sector	Rank in Sectors
7 days	0.88%	1.42%	58 / 74
15 days	0.16%	1.37%	73 / 74
1 mth	0.49%	1.25%	53 / 74
3 mths	4.31%	4.09%	26 / 74

Compound Annualised Performance to Latest Price (INR)				
Period	Scheme	Sector	Rank in Sectors	
1 yr	26.79%	26.33%	50 / 71	
3 yrs	10.43%	4.36%	1 / 57	
5 yrs		-0.27%		

Top 5 Holdings as at 30/11/2012				
Rank	Change	Name	%	
1	►	HDFC BANK LTD.	9.06	
2	▲	ITC LTD.	6.34	
3	▲	ICICI BANK LTD.	6.09	
4	V	BHARTI AIRTEL LTD.	5.80	
5	▲	INFOSYS LTD.	5.51	
Top 5 F	Region as at 30	0/11/2012		
Rank	Change	Name	%	

Top 5 Sector as at 30/11/2012				
Rank	Change	Name	%	
1	•	BANKS	26.86	
2	•	SOFTWARE	10.76	
3		CONSUMER NON-DURABLES	8.74	
4	V	AUTO	8.68	
5	V	CASH & CASH EQUIVALENTS	6.98	
Top 5 Asset Classes as at 30/11/2012				

Top 5 Region as at	30/11/2012
--------------------	------------

Rank	Change	Name	%
1	•	INDIA	100.00

Rank	Change	Name	%
1	►	EQUITIES	93.02
2	►	CASH & CASH EQUIVALENTS	6.98

This information has been obtained from Value Research and other sources that Fedby considers reliable and reasonable care and caution have been taken in the compilation of this information. However, Fedby and Value Research do not warrant the quality, completeness, accuracy or suitability of this information for any purpose and shall not be liable for any defects or deficiencies therein. This information is not meant as investment advice and you are advised to make your own independent investment decisions.



IDFC Premier Equity Plan A Gth



Summary Factsheet

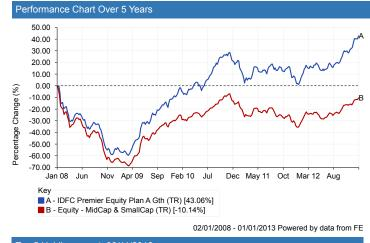
2 January 2013

Quick Stats					
Citi Code	GFZ0	FE Crown Fund Rating	रमा सार सार सार सार	Valuation/NAV Date	01/01/2013
ISIN Code		VR Rating	****	NAV	INR40.4406 (INR+0.2554)
SEDOL Code		Av. Maturity (yrs)		Repurchase price	
Sector	Equity - MidCap & SmallCap	YTD Return	0.64%	Sale price	
Benchmark	BSE 500	Portfolio duration		Pricing Frequency	Daily
Domicile	India	Option	Growth	Inception Date	28/09/2005
Legal Structure	Mutual Fund	Factsheet Frequency	12 per year	Scheme type	Open
Scheme Assets	INR35,158.9M as at 30/11/2012	Schemes Currency	INR (Indian Rupees)	Manager Name	Mr. Kenneth Andrade

Investment Objective

The scheme aims to generate long-term capital growth from an actively managed portfolio of predominantly equity and equity related instruments. It would invest in small and medium size businesses with good long term potential, which are available at cheap valuations.

Purchase & Other Inform	Purchase & Other Information					
Min. Investment	INR10000					
Min. Top-up	INR1					
Exit load	365 days, 1.00%					
Stated AMC	1.25%					
Total Expenses Ratio	1.85% as at 30/09/2012					
Compliant						
Dividend Date						
For Sale In	India					



	to Latest Frice (INK)		
Period	Scheme	Sector	Rank in Sectors
7 days	2.24%	2.18%	23 / 52
15 days	2.04%	1.95%	27 / 52
1 mth	3.37%	3.30%	23 / 52
3 mths	10.22%	7.73%	10 / 52

Absolute Performance to Latest Price (INP)

Compound Annualised Performance to Latest Price (INR)						
Period	Rank in Sectors					
1 yr	41.74%	39.92%	29 / 52			
3 yrs	15.35%	7.45%	3 / 46			
5 yrs	7.62%	-1.85%	2 / 39			

Top 5 H	Top 5 Holdings as at 30/11/2012						
Rank	Change	Name	%				
1	▲	UNITED SPIRITS LTD.	5.82				
2	►	ASIAN PAINTS LTD.	4.93				
3	►	KAVERI SEED COMPANY LTD.	4.75				
4	V	PAGE INDUSTRIES LTD.	4.59				
5	•	GLAXOSMITHKLINE CONSUMER HEALTHCARE LTD.	4.41				

Top 5 Region as at 30/11/2012

Rank	Change	Name	%
1	•	INDIA	100.00

Top 5 Sector as at 30/11/2012					
Rank	Change	Name	%		
1	►	CONSUMER NON-DURABLES	24.53		
2	•	BANKS	9.55		
3	▲	UNKNOWN	8.33		
4	•	TRANSPORTATION	7.99		
5	V	GAS	7.16		

Top 5 Asset Classes as at 30/11/2012

Rank	Change	Name	%
1	•	EQUITIES	93.18
2		CASH & CASH EQUIVALENTS	4.44
3	V	MONEY MARKET	2.27
4	►	FIXED INTEREST	.11

This information has been obtained from Value Research and other sources that Fedby considers reliable and reasonable care and caution have been taken in the compilation of this information. However, Fedby and Value Research do not warrant the quality, completeness, accuracy or suitability of this information for any purpose and shall not be liable for any defects or deficiencies therein. This information is not meant as investment advice and you are advised to make your own independent investment decisions. Fedby and Value Research take no responsibility and assume no liability for any loss or damage arising out of any investment decision based on this information.



Reliance Equity Opportunities Ret Gth



Summary Factsheet

2 January 2013

Quick Stats					
Citi Code	G8A7	FE Crown Fund Rating	या या या या या या	Valuation/NAV Date	01/01/2013
ISIN Code		VR Rating	****	NAV	INR44.6848 (INR+0.3429)
SEDOL Code		Av. Maturity (yrs)		Repurchase price	
Sector	Equity - MidCap & SmallCap	YTD Return	0.77%	Sale price	
Benchmark	BSE 100	Portfolio duration		Pricing Frequency	Daily
Domicile	India	Option	Growth	Inception Date	28/03/2005
Legal Structure	Mutual Fund	Factsheet Frequency	12 per year	Scheme type	Open
Scheme Assets	INR47,636.8M as at 30/11/2012	Schemes Currency	INR (Indian Rupees)	Manager Name	Mr. Shailesh Raj Bhan

Investment Objective

The scheme aims to invest in stocks across those sectors and industries where Indias strong inherent potential is increasingly becoming visible to the world, which are driving our economy and whose fundamental future growth is influenced by ongoing economic reforms, FDI inflows and infrastructural changes.

Purchase & Other Information			
Min. Investment	INR5000		
Min. Top-up	INR1000		
Exit load	365 days, 1.00%		
Stated AMC	1.25%		
Total Expenses Ratio	1.83% as at 30/09/2012		
Compliant			
Dividend Date			
For Sale In	India		



Scheme Sector Rank in Sec				
% 2.18%	14 / 52			
% 1.95%	13 / 52			
% 3.30%	29 / 52			
% 7.73%	32 / 52			
	% 1.95% % 3.30%			

Compound Annualised Performance to Latest Price (INR)				
Period	Scheme	Sector	Rank in Sectors	
1 yr	48.49%	39.92%	12 / 52	
3 yrs	14.93%	7.45%	4 / 46	
5 yrs	6.88%	-1.85%	5 / 39	

Top 5 H	Top 5 Holdings as at 30/11/2012				
Rank	Change	Name	%		
1	•	DIVI'S LABORATORIES LTD.	6.23		
2	•	INFOSYS LTD.	5.04		
3	•	ICICI BANK LTD.	4.62		
4	▲	TRENT LTD.	4.24		
5	▼	STATE BANK OF INDIA	4.19		
Top 5 R	Top 5 Region as at 30/11/2012				

Rank	Change	Name	%
1	►	INDIA	100.00

Rank	Change	Name	%
1		BANKS	13.57
2	•	SOFTWARE	12.94
3	V	PHARMACEUTICALS	12.48
4	•	UNKNOWN	7.94
5		MEDIA & ENTERTAINMENT	7.77

Rank	Change	Name	%
1	•	EQUITIES	96.79
2	•	CASH & CASH EQUIVALENTS	3.21

This information has been obtained from Value Research and other sources that Fedby considers reliable and reasonable care and caution have been taken in the compilation of this information. However, Fedby and Value Research do not warrant the quality, completeness, accuracy or suitability of this information for any purpose and shall not be liable for any defects or deficiencies therein. This information is not meant as investment advice and you are advised to make your own independent investment decisions.



Reliance Regular Savings Equity Gth



Summary Factsheet

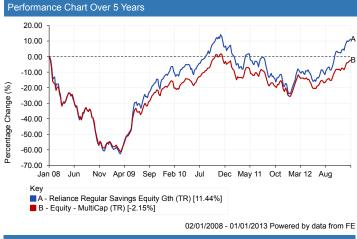
2 January 2013

Quick Stats					
Citi Code	GIH1	FE Crown Fund Rating		Valuation/NAV Date	01/01/2013
ISIN Code		VR Rating	****	NAV	INR34.3275 (INR+0.3447)
SEDOL Code		Av. Maturity (yrs)		Repurchase price	
Sector	Equity - MultiCap	YTD Return	1.01%	Sale price	
Benchmark	BSE 100	Portfolio duration		Pricing Frequency	Daily
Domicile	India	Option	Growth	Inception Date	08/06/2005
Legal Structure	Mutual Fund	Factsheet Frequency	12 per year	Scheme type	Open
Scheme Assets	INR30,122.5M as at 30/11/2012	Schemes Currency	INR (Indian Rupees)	Manager Name	Mr. Omprakash Kuckian

Investment Objective

The scheme aims to generate consistent returns by actively investing in equity or equity related securities. It will invest atleast 80 per cent of its assets in equity and equity related securities. Upto 20 per cent of its assets will be invested in debt and money market instruments with an average maturity of 5 to10 years.

Purchase & Other Information			
Min. Investment	INR500		
Min. Top-up			
Exit load	365 days, 1.00%		
Stated AMC	1.00%		
Total Expenses Rat	io 1.85% as at 30/09/20)12	
Compliant			
Dividend Date			
For Sale In	India		



	Abso	lute Performance	to Latest Price (INR)
Period	Scheme	Sector	Rank in Sectors
7 days	2.18%	1.86%	11 / 33
15 days	1.79%	1.97%	19 / 33
1 mth	2.80%	2.89%	16 / 33
3 mths	8.15%	6.62%	9 / 32

Compound Annualised Performance to Latest Price (INR)				
Period	Rank in Sectors			
1 yr	47.49%	32.46%	4 / 32	
3 yrs	7.29%	5.78%	10 / 28	
5 yrs	2.54%	-0.17%	9 / 24	

Top 5 Holdings as at 30/11/2012				
Rank	Change	Name	%	
1	•	ICICI BANK LTD.	5.48	
2	•	DIVI'S LABORATORIES LTD.	4.61	
3		UNITED SPIRITS LTD.	4.22	
4	V	MOTHERSON SUMI SYSTEMS LTD.	4.08	
5	•	ORACLE FINANCIAL SERVICES SOFTWARE LTD.	3.41	

Rank	Change	Name	%
1	►	PHARMACEUTICALS	14.55
2	•	BANKS	13.92
3	•	UNKNOWN	10.51
4	*	SOFTWARE	9.37
5	V	FINANCE	8.25

TOP 5 I					
Rank	Change	Name	%		
1	►	INDIA	100.00		

Top 5 Asset Classes as at 30/11/2012				
Rank	Change	Name	%	
1	•	EQUITIES	95.45	
2	•	CASH & CASH EQUIVALENTS	4.55	

This information has been obtained from Value Research and other sources that Fedby considers reliable and reasonable care and caution have been taken in the compilation of this information. However, Fedby and Value Research do not warrant the quality, completeness, accuracy or suitability of this information for any purpose and shall not be liable for any defects or deficiencies therein. This information is not meant as investment advice and you are advised to make your own independent investment decisions.

Fedby and Value Research take no responsibility and assume no liability for any loss or damage arising out of any investment decision based on this information.

	Abso	lute Performance to	Latest Price
Period	Scheme	Sector	Rank in Se
7 days	2.18%	1.86%	11 / 33
15 days	1.79%	1.97%	19 / 33
1 mth	2.80%	2.89%	16 / 33
3 mths	8.15%	6.62%	9 / 32
	Compound Annuali	sed Performance to	Latest Price
Deried	Sahama	Contor	Donk in So

Top 5 Sector as at 30/11/2012



UTI Dividend Yield Gth



Summary Factsheet

2 January 2013

Quick Stats					
Citi Code	G7Q6	FE Crown Fund Rating		Valuation/NAV Date	31/12/2012
ISIN Code		VR Rating	****	NAV	INR34.57 (INR+0.08)
SEDOL Code		Av. Maturity (yrs)		Repurchase price	
Sector	Equity - LargeCap & MidCap	YTD Return	0.00%	Sale price	
Benchmark	BSE 100	Portfolio duration		Pricing Frequency	Daily
Domicile	India	Option	Growth	Inception Date	03/05/2005
Legal Structure	Mutual Fund	Factsheet Frequency	12 per year	Scheme type	Open
Scheme Assets	INR37,093.4M as at 30/11/2012	Schemes Currency	INR (Indian Rupees)	Manager Name	Mrs. Swati Kulkarni

Investment Objective

An Open ended equity scheme which aims to provide medium to long term capital gains and/or dividend distribution by investing predominantly in equity and equity related instruments which offer high dividend yield.

Purchase & Other Information				
Min. Investment	INR5000			
Min. Top-up	INR1000			
Exit load	364 days, 1.00%			
Stated AMC	1.25%			
Total Expenses Ratio	1.83% as at 30/11/2012			
Compliant				
Dividend Date				
For Sale In	India			



	Absolute Fertormatice to Latest Frice (in		
Period	Scheme	Sector	Rank in Sectors
7 days	1.41%	1.64%	41 / 66
15 days	1.44%	1.56%	40 / 66
1 mth	2.04%	2.23%	36 / 66
3 mths	2.95%	5.50%	58 / 66

Absolute Performance to Latest Price (INP)

	Compound Annualised Performance to Latest Price (INR				
Period	Scheme	Sector	Rank in Sectors		
1 yr	22.37%	29.23%	62 / 65		
3 yrs	7.83%	5.20%	18 / 60		
5 yrs	5.17%	-0.37%	7 / 51		

Top 5 Holdings as at 30/11/2012					
Rank	Change	Name	%		
1	•	ICICI BANK LTD.	8.05		
2	•	STATE BANK OF INDIA	5.79		
3	•	ITC LTD.	5.79		
4	•	INFOSYS LTD.	4.11		
5		AMBUJA CEMENTS LTD.	3.42		
Top 5 R	Top 5 Region as at 30/11/2012				

Rank	Change	Name	%	
1	►	INDIA	100.00	

Top 5 S	Top 5 Sector as at 30/11/2012				
Rank	Change	Name	%		
1	►	BANKS	27.30		
2	•	CEMENT	10.07		
3	•	CONSUMER NON-DURABLES	10.01		
4	•	SOFTWARE	7.04		
5	•	AUTO	5.80		

Top 5 Asset Classes as at 30/11/2012

Rank	Change	Name	%
1	►	EQUITIES	94.69
2	•	MONEY MARKET	3.50
3	•	CASH & CASH EQUIVALENTS	1.81

This information has been obtained from Value Research and other sources that Fedby considers reliable and reasonable care and caution have been taken in the compilation of this information. However, Fedby and Value Research do not warrant the quality, completeness, accuracy or suitability of this information for any purpose and shall not be liable for any defects or deficiencies therein. This information is not meant as investment advice and you are advised to make your own independent investment decisions.



UTI Equity Div



Summary Factsheet

2 January 2013

Quick Stats					
Citi Code	G4V2	FE Crown Fund Rating	मामामामा क	Valuation/NAV Date	31/12/2012
ISIN Code		VR Rating	****	NAV	INR55.46 (INR+0.13)
SEDOL Code		Av. Maturity (yrs)		Repurchase price	
Sector	Equity - LargeCap & MidCap	YTD Return	0.00%	Sale price	
Benchmark	BSE 100	Portfolio duration		Pricing Frequency	Daily
Domicile	India	Option	Income/dividend	Inception Date	18/05/1992
Legal Structure	Mutual Fund	Factsheet Frequency	12 per year	Scheme type	Open
Scheme Assets	INR23,206.2M as at 30/11/2012	Schemes Currency	INR (Indian Rupees)	Manager Name	Mr. Anoop Bhaskar

Investment Objective

UTI Equity Fund is open-ended equity scheme with an objective of investing at least 80% of its funds in equity and equity related instrument with medium to high risk profile and upto 20% in debt and money market instruments with low to medium risk profile.

	· · · · · · · · · · · · · · · · · · ·			
Purchase & Other Information				
Min. Investment	INR5000			
Min. Top-up	INR1000			
Exit load	364 days, 1.00%			
Stated AMC	1.00%			
Total Expenses Ratio	1.90% as at 30/11/2012			
Compliant				
Dividend Date				
For Sale In	India			



Absolute Performance to Latest Price (IN			
Scheme	Sector	Rank in Sectors	
1.22%	1.64%	51 / 66	
1.17%	1.56%	46 / 66	
1.43%	2.23%	51 / 66	
4.80%	5.50%	44 / 66	
	Scheme 1.22% 1.17% 1.43%	Scheme Sector 1.22% 1.64% 1.17% 1.56% 1.43% 2.23%	

Compound Annualised Performance to Latest Price (INR)					
Period	Scheme	Sector	Rank in Sectors		
1 yr	32.21%	29.23%	31 / 65		
3 yrs	8.81%	5.20%	6 / 60		
5 yrs	5.26%	-0.37%	6 / 51		

Top 5 Holdings as at 30/11/2012					
Rank	Change	Name	%		
1	►	ITC LTD.	6.05		
2	►	ICICI BANK LTD.	5.16		
3	►	HDFC BANK LTD.	4.85		
4	►	SUN PHARMACEUTICAL INDS. LTD.	4.17		
5	•	TATA CONSULTANCY SERVICES LTD.	3.94		
Top 5 R	Top 5 Region as at 30/11/2012				

Rank	Change	Name	%		
1	►	INDIA	100.00		

Rank	Change	Name	%
1	►	BANKS	23.06
2	►	CONSUMER NON-DURABLES	12.77
3	►	PHARMACEUTICALS	9.98
4	►	SOFTWARE	8.17
5	•	CEMENT	7.82

Rank	Change	Name	%
1	•	EQUITIES	95.32
2	•	CASH & CASH EQUIVALENTS	3.38
3	•	MONEY MARKET	1.30

This information has been obtained from Value Research and other sources that Fedby considers reliable and reasonable care and caution have been taken in the compilation of this information. However, Fedby and Value Research do not warrant the quality, completeness, accuracy or suitability of this information for any purpose and shall not be liable for any defects or deficiencies therein. This information is not meant as investment advice and you are advised to make your own independent investment decisions.



UTI Opportunities Gth



Summary Factsheet

2 January 2013

Quick Stats					
Citi Code	GFV7	FE Crown Fund Rating	मा मा मा मा मा	Valuation/NAV Date	31/12/2012
ISIN Code		VR Rating	****	NAV	INR32.15 (INR+0.06)
SEDOL Code		Av. Maturity (yrs)		Repurchase price	
Sector	Equity - LargeCap & MidCap	YTD Return	0.00%	Sale price	
Benchmark	BSE 100	Portfolio duration		Pricing Frequency	Daily
Domicile	India	Option	Growth	Inception Date	20/07/2005
Legal Structure	Mutual Fund	Factsheet Frequency	12 per year	Scheme type	Open
Scheme Assets	INR34,937.3M as at 30/11/2012	Schemes Currency	INR (Indian Rupees)	Manager Name	Mr. Anoop Bhaskar

Investment Objective

The scheme seeks to generate capital appreciation and/ or income distribution by investing the funds of the scheme in equity shares and equity related instruments. The focus of the scheme is to capitalize on opportunities arising in the market by responding to the dynamically changing Indian economy by moving its investments amongst different sectors as prevailing trends change.

Purchase & Other Information				
Min. Investment	INR5000			
Min. Top-up	INR1000			
Exit load	364 days, 1.00%			
Stated AMC	1.25%			
Total Expenses Rat	io 1.85% as at 30/11/20	12		
Compliant				
Dividend Date				
For Sale In	India			



Absolute Performance to Latest Price (INF		
Scheme	Sector	Rank in Sectors
1.07%	1.64%	58 / 66
0.82%	1.56%	60 / 66
0.37%	2.23%	64 / 66
4.15%	5.50%	48 / 66
	Scheme 1.07% 0.82% 0.37%	Scheme Sector 1.07% 1.64% 0.82% 1.56% 0.37% 2.23%

Compound Annualised Performance to Latest Price (INR)					
Period	Scheme	Sector	Rank in Sectors		
1 yr	27.28%	29.23%	50 / 65		
3 yrs	10.13%	5.20%	3 / 60		
5 yrs	5.92%	-0.37%	2 / 51		

Top 5 Holdings as at 30/11/2012							
Rank	Change	Name	%				
1	►	ITC LTD.	6.49				
2	►	ICICI BANK LTD.	5.50				
3	►	HDFC BANK LTD.	5.14				
4	►	LARSEN & TOUBRO LTD.	4.76				
5	A	HOUSING DEVELOPMENT FINANCE CORPN. LTD.	3.95				

	Rank	Change	Name	%		
	1	►	BANKS	20.47		
	2	►	CONSUMER NON-DURABLES	13.82		
	3	►	CEMENT	10.95		
	4	▲	FINANCE	7.69		
	5	V	SOFTWARE	7.28		
			·			
Top 5 Asset Classes as at 30/11/2012						

Top 5 Sector as at 30/11/2012

Top 5 Region as at 30/11/2012

%						
100.00						

Rank	Change	Name	%	
1	•	EQUITIES	95.33	
2		CASH & CASH EQUIVALENTS	2.65	
3	V	MONEY MARKET	2.02	

This information has been obtained from Value Research and other sources that Fedby considers reliable and reasonable care and caution have been taken in the compilation of this information. However, Fedby and Value Research do not warrant the quality, completeness, accuracy or suitability of this information for any purpose and shall not be liable for any defects or deficiencies therein.

This information is not meant as investment advice and you are advised to make your own independent investment decisions. Fedby and Value Research take no responsibility and assume no liability for any loss or damage arising out of any investment decision based on this information.